



FACTSHEET 31 March 2019

#### **KEY STATISTICS**

Ordinary shares outstanding	Ordinary share price	Market cap	NAV to ordinary shareholders	NAV per ordinary share		ng	Expected dividend per ordinary share	Dividend Yield	Adjusted ongoing charges ratio	Dividend payments	Management fees (Based on NAV to ordinary shareholders)
581,730,541	117.5p	£683m	£645m	110.9p	36% (N 50%		6.87p (for FY 2019/20)	5.66% (based on target dividend)	1.1%	Quarterly (June, September, December, March)	1.0% up to £200m 0.9% between £200m-£300m 0.8% greater than £300m
COMPANY INFORMATION											
Ticker	Listing	9	Index Inclus	ion	SEDOL		ISIN	Financial Year End	V	Vebsite	Registered Address
NESF.L	London S Exchang Premium L	ge F	FTSE All-Share TSE Small Cap TSE-250 Index	Index	BJ0JVY0	G	G00BJ0JVY01	31 March	<u>nextenerc</u>	<u>iysolarfund.com</u>	1 Royal Plaza, Royal Avenue St Peter Port, Guernsey, GY1 2HL

## Introduction

NextEnergy Solar Fund Limited ("NESF" or the "Company") is a specialist investment company focused on operating solar photovoltaic assets located in the UK and Italy.

Pursuant to its IPO on 25 April 2014 and subsequent Placing Programs, the Company has issued a total of 581,730,541 ordinary shares as at 31 March 2019, and a total of 100,000,000 preference shares as at 31 March 2019.

At the year end, the Company's subsidiaries had financial debt outstanding of £269m, on a look-through basis including project level debt. Of the financial debt £199m was long-term fully amortising debt, and £70m was drawn under a short-term credit facility. The total financial debt, together with the preference shares, represented a gearing level of 36%, which is below the stated maximum debt-to-GAV level of 50%. During the financial year ended 31 March 2019 a total of £130m long-term debt was fully repaid.

# Performance, portfolio highlights and dividend

As at 31 March 2019 the Company has completed and announced 87 separate acquisitions of solar projects with total capacity installed of 691MW and total invested capital of £896m.

During the quarter ended 31 March 2019 the Company's NAV to ordinary shareholders moved to £645m resulting in a NAV per ordinary share of 110.9p. The share price in the same period closed at 117.5p per share. Over the twelve-month period, ordinary shareholder total return was +11.8% and ordinary NAV total return was +11.8%.

The Company is on track to pay a dividend of 6.65p for the year ended March 2019. The fourth interim dividend of 1.6625p is to be paid on 28 June 2019. For the year 2019/20, the dividend is expected to grow to 6.87p per share, payable in quarterly interim amounts of 1.7175p in September 2019, December 2019, March 2020 and June 2020.

### Share price movement



	Full year 2018/19	Total since IPO	Annualised since IPO
Ordinary shareholder total return	11.8%	46.7%	9.5%
NAV total return per ordinary share	11.8%	40.1%	8.1%

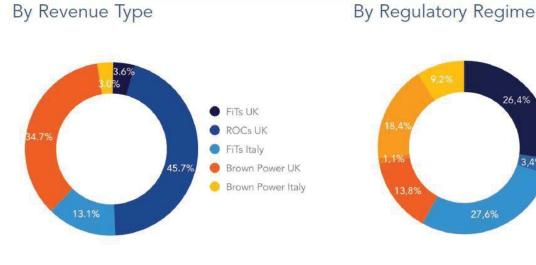
#### Investment strategy

The Company seeks to provide investors with a sustainable and attractive dividend that increases in line with RPI over the long term by investing in a diversified portfolio of solar PV assets located primarily in the UK and up to 15% of the GAV outside the UK in OECD countries. Currently, the overseas investment represents 12% of the GAV.

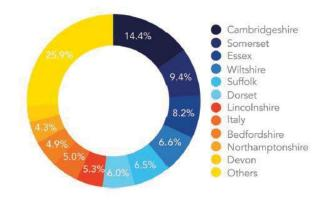
The Company seeks to provide investors with an element of capital growth through re-investment of net cash generated in excess of the target dividend in accordance with the Company's Investment policy.



# Investment Portfolio - Diversification

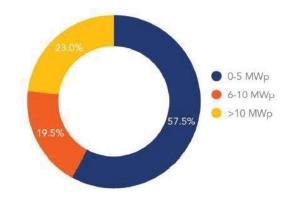


# By Location

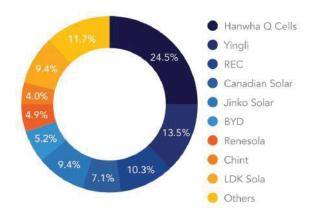


By Installed Capacity

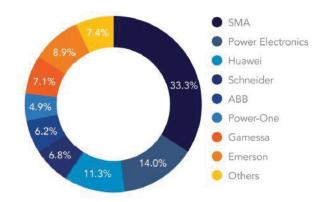
1,1%



# By Solar Module Manufacturer



# By Inverter Manufacturer



1.2 ROCs

1.3 ROCs

1.4 ROCs

1.6 ROCs

2.0 ROCs

FiTs UK

😑 FiTs Italy

26,4%

3.4%



#### Investment manager and adviser

NextEnergy Capital IM Limited and NextEnergy Capital Limited, both members of the NextEnergy Capital Group ('NEC Group'), act as Investment Manager to the Company and Investment Adviser to the Investment Manager, respectively. The NEC Group is a specialist asset manager focused on the solar energy sector.

WiseEnergy is NEC Group's specialist operating asset management division and over the course of its activities has managed and monitored over 1,300 utility-scale solar power plants with installed capacity in excess of 1.9GW, for a client base which includes leading European banks and equity investors (including private equity funds, publicly listed funds and institutional investors).

Contacts					
NextEnergy Solar Fund	Ltd	NextEnergy Capital Ltd			
Registered address 1 Royal Plaza, Royal Ave St Peter Port Guernsey, GY1 2HL	enue (	Michael Bonte-Friedheim (Founding Partner & CEO) Aldo Beolchini (Managing Partner & CIO)	Address 20 Savile Row London W1S 3PR T: +44 (0) 20 3746 0700		
Email ir@nextenergysol Website nextenergysol	/	Abid Kazim (CEO WiseEnergy)	Website nextenergycapital.com		
BOARD OF DIRECTOF	RS		OTHER		
Chairman	Chair of Audit Committee	Senior Independent Directors	Independent Auditor	Legal Advisers	
Kevin Lyon	Patrick Firth	Vic Holmes Sharon Parr Sue Inglis	PwC CI LLP	Simmons & Simmons LLP	
Secretary and Administrator		Apex Fund and Corporate Ser 1 Royal Plaza, Roya St Peter Port, Guernse	al Avenue		
Registrar		Link Market Services (G Longue Hougue St Sampson, Guernse	House		
Media and Public Relations	MHP Communic 6 Agar St London WC2	reet	Contact: Oliver Hughes / Luke Briggs T: +44 (0) 20 3128 8100		
Lead Bookrunner and Financial Adviser	Cantor Fitzgera One Churchill Place London E1	- Canary Wharf	Contact: Robert Peel T: +44 (0) 20 7894 7667		
Joint Lead Bookrunner	Macquarie Capital Ropemaker Place, 28 R London EC2	Ropemaker street	Contact: Nick Stamp T: +44 (0) 20 3037 2000		
Joint Lead Bookrunner	Fidante Partners 1 Tudor St London EC4	treet	Contact: John Armstrong-Denby T: +44 (0) 20 7832 0900		
Sponsor and	Shore Capital and ( Bond Street House, 1		Contact: Anita Ghanekar		

#### Corporate calendar

#### 18 June 2019

Joint Bookrunner

Audited Results for full year to 31 March 2019

#### 28 June 2019

Bond Street House, 14 Clifford Street

London W1S 4JU

Fourth quarterly dividend payment for the period January to March 2019

#### August 2019

Annual General Meeting

#### September 2019

T: +44 (0) 20 7408 4090

First quarterly dividend payment for the period April to June 2019

#### November 2019

Results for the half-year to 30 September 2019

This Factsheet was approved for issue in accordance with section 21 of the Financial Services and Markets Act 2000 by NextEnergy Capital Limited, authorised and regulated by the Financial Conduct Authority (FCA). This document is not and should not be construed as an offer to sell or the solicitation of an offer to purchase or subscribe for any investment. The document is intended for There can be no assurance that these targets can be met.

